





Circularity indicators and digitalisation for monitoring circular space and terrestrial systems

François Cluzel, Franck Marle

CentraleSupélec, Université Paris-Saclay

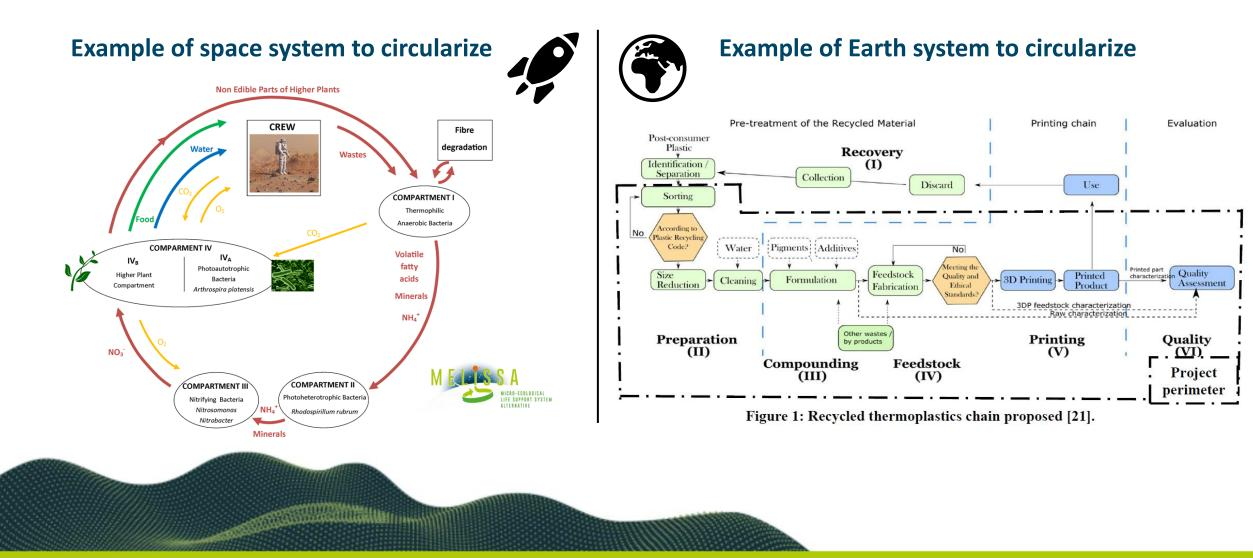




- 1. Terrestrial vs. space systems in a Circular Economy perspective
- 2. Designing and monitoring more circular systems
 - Circularity indicators
 - Digitalisation
- 3. Towards a simulation platform for circularity performances
- 4. Perspectives to bridge the gap between Systems Engineering and Circular Economy



Terrestrial vs. space systems in a Circular Economy perspective





Terrestrial vs. space systems in a Circular Economy perspective

Circular space system



- Maximizing the efficiency of M- and E-loops to:
 - allow long term space travels
 - keep the crew alive and in good health
- Impacts (like pollution) on the 'external world' (space, the Moon or Mars surface!) are 'not' an issue
- Economic issues are predominant during the design of space systems but are not a criterion to consider during the missions themselves.



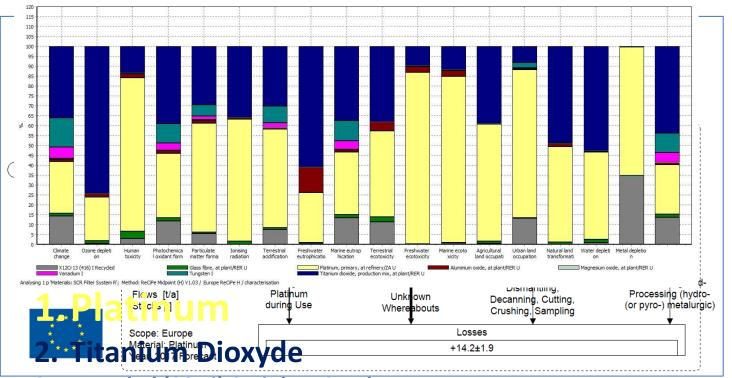
Circular Earth system

- Maximizing the efficiency of M- and E-loops to:
 - minimize the use or resources and the environmental impact
 - while maximizing the economic performance on the entire life cycle.
- Environmental impact = as much important as the economic performance... depending also on sustainability paradigm – weak or strong – chosen
- + social dimension!



Historical engineering tools

- Material Flow Analysis (MFA) is a systematic assessment of the flows and stocks of materials within a system defined in space and time [MFA Handbook 2004]
- Life Cycle Assessment (LCA) is a compilation and evaluation of the inputs, outputs and the potential environmental impacts of a product system throughout its life cycle [ISO 14040:2006]

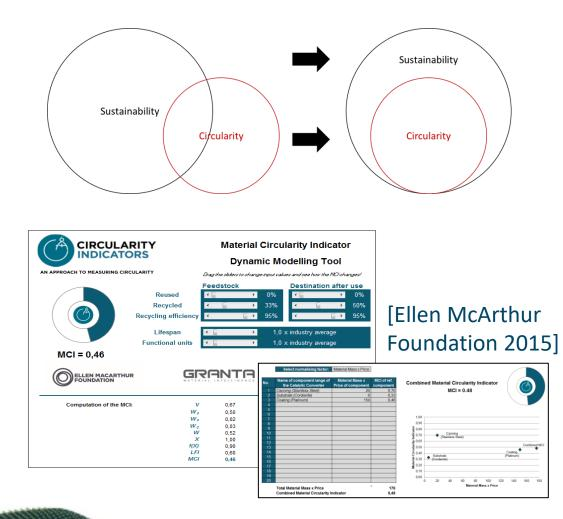


- 3. Recycled (90 %) Stainless Steel
- 4. {Tungsten, Vanadium}



Circularity Indicators (C-Indicators)

- Increasing development since 2010s
- C-performance = resource use, resource loss, renewability, etc.
- "However, due to the intrinsic focus of CE on value and material preservation, most of the proposed methods focus on measuring material consumption, with recycling being the most dominant CE strategy considered. Additionally, the challenge lies in measuring the social dimension, which remains largely uncovered by the proposed indicators and methodologies." [Kravchenko et al. 2020]





Circularity Indicators (C-Indicators)

Different Levels of CE Measurement:

- Real vs. Potential Circularity
- Consequential vs. Intrinsic Circularity
- Units (kg; \$; J; ...) Issue Single vs. Multiple Indicators
- Usages (Assessment, Improvement, Managerial, Benchmarking, Communication)
- + Distinction of Circularity Loops, etc.

Le	evels	Definitions	Examples
М	acro	City, province, region, nation, society	19% of the UK economy is circular in 2010
M	leso	Inter-entreprise Industrial symbiosis	Indicators used to assess the EIPs performance
M	licro	Single company Products Materials	Input-Output Analysis in the manufacturing process



Circularity Indicators (C-Indicators)

to monitor and improve the circularity of a product, company, industrial value chain, territory...

Online platform to select C-indicators: http://circulareconomyindicators.com/



Review

A taxonomy of circular economy indicators

Michael Saidani^{a,*}, Bernard Yannou^a, Yann Leroy^a, François Cluzel^a, Alissa Kendall^b

^a Laboratoire Genie Industriel, CentraleSupélec, Université Paris-Saclay, France ^b Department of Civil and Environmental Engineering, University of California, Davis, USA



e The C-Indicators Advisor (CIA) The CIA Web-based Tool The C-Potential Indicator Tool Publications Contribute Contact

Monitoring the circular economy

All the indicators and tools you need!

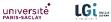
The C-Indicators Advisor: the tool to select and implement the right circular economy indicator(s).

The <u>C-Potential Indicator</u>: the tool to unlock and track the circularity performance of your products.

To go further and know more about the challenges related to measuring and advancing the circular economy at different scales (materials, products, companies, systems, regions, countries), check out our latest <u>publications</u>.

You are aware of a new circularity indicator? You are developing a new one? You have tested some of them? You are looking for a particular indicator or tool? Let us know your progress or needs, and contribute to the sharing of knowledge fostering the circular economy transition for a more sustainable world.







WORLD ECONOMIC FORUM **Digitalisation for Circular Economy** CIRCULAR ECONOMY How digitalization can help build a circular Nexus of circular economy and sustainable business performance in the era economy ecosystem of digitalization Rohit Agrawal, Vishal Ashok Wankhede, Anil Kumar, Arvind Upadhyay, Jose Arturo Garza-Reyes 👻 Aug 25, 2022 International Journal of Productivity and Performance **One Earth** Management Procedia CIRP ISSN: 1741-0401 Article publication date: 1 April 2021 🚜 Reprints & Permissions Volume 64, 2017, Pages 19-24 Volume 4, Issue 6, 18 June 2021, Pages 783-785 Issue publication date: 15 February 2022 ELSEVIER Commentary Toward a circular economy: The role of The Emergent Role of Digital Technologies in the digitalization Circular Economy: A Review 🖈 Annika Hedberg ¹ $^{ imes}$ $^{ imes}$, Stefan Šipka ¹ $^{ imes}$ $^{ imes}$ Aris Pagoropoulos 🙁 🖾, Daniela C.A. Pigosso, Tim C. McAloone Show more 🗸 Show more 🗸 🕂 Add to Mendeley 😪 Share 🍠 Cite 🗕 Add to Mendeley 🛛 🚓 Share 🛛 🤧 Cite https://doi.org/10.1016/i.oneear.2021.05.020 https://doi.org/10.1016/j.procir.2017.02.047 Get rights and content Under an Elsevier user license Under a Creative Commons license Open access

Although not actively recognized, the ongoing digital transformation can serve as an enabler and even as a catalyst for creating a circular economy. It is time to build on this potential and create a digital circular economy that can benefit people, businesses, and the planet.

2

CellPres

Get rights and content

Open archive



Digitalisation for Circular Economy

- Current tendency: digitalisation of territories and value chains
- Examples: in France, Program for the Digital Transformation of Territories in June 2021: « a smart territory in which services and public policies are monitored by data, thanks to diverse digital tools »





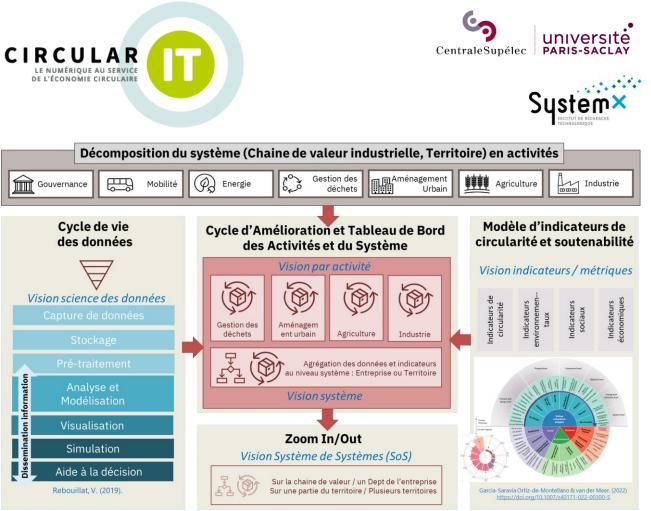




Towards a simulation platform for circularity performances

Launching of the CircularIT Alliance

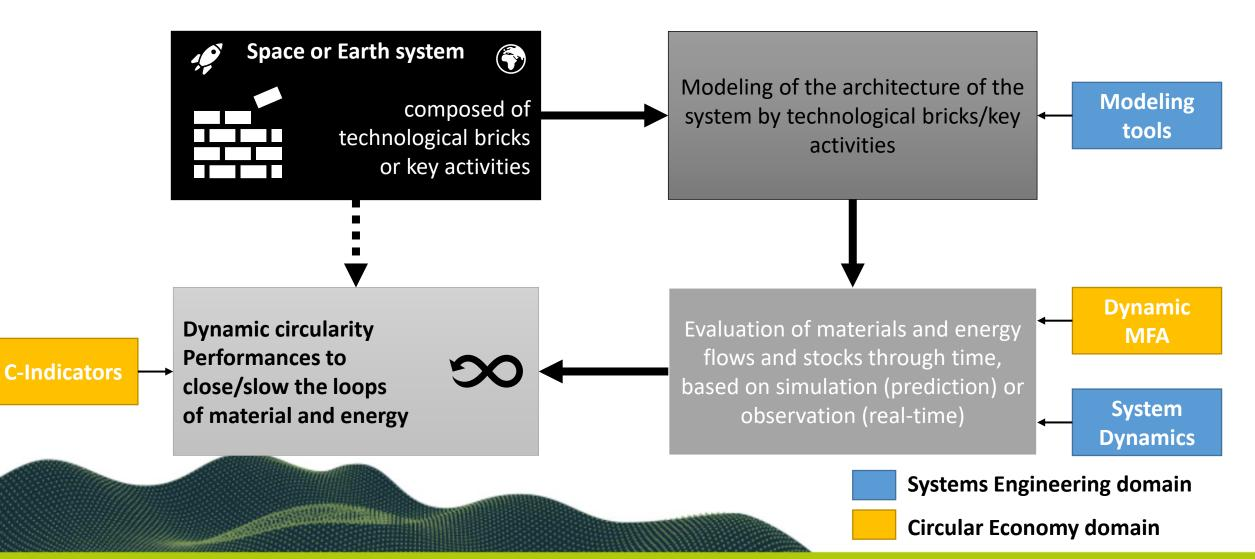
- Quantify, improve and monitor the circularity and sustainability performance of industrial systems and territories
- Objective: develop a methodology from the diagnosis of key activities of an industrial company or a territory to the deployment of a digital platform to monitor and improve circularity and sustainability



Towards a simulation platform for circularity performances **Scenarios** DECISION SYSTEM : ALISSE Global evaluation Level (OSCAR's Brain Level) VARSITY ALISSE SHERPA Definition HCI Run a mission scenario, System decomposition into requirements, System evaluation and comparison Coordination, Configuration Users · e esa ALISSE **INFORMATION SYSTEM : ALISSE Resource level (OSCAR's Brain Level)** SHERPA Dealing with Energy, Matter & Flow Management request and **ThalesAlenia Metrics** configurations calculation Reference model **Control of the global loop** Goals **Interactions & Flow** management Currently not existing for the - system **Thermal** and **electrical** energy management architects global dynamic loop Resources Calculation - technological designers Presentation at 10:30, session impacts **Control** variable Models Inputs calculation System Studies 2/3 calibration Environment - Mission assumptions contro - Crew induced metabolic loads - Crew time **OPERATION SYSTEM Technological level** – based on **OSCAR** 6 layers - Physical, Chemical, Thermal, Process modelling : allocation S - System power **Chemical & Process models** Kinetic transfer aspect ENGINSOFT **L**M Clermont Metabolic flow requirements **Physical & Thermal Model** what is limiting & what is the main actor : Auvergne UNIVERSITÉ - Logistics calculation tool **STATIC** Matlab Simulink Clermont E ENGINSOFT hypothesis **DYNAMIC** Matlab Auvergne models with manual links Static CFD models DYNAMIC impacts Simulink material **CFD models** Temperature Input / Output balance models Pression flow models STATIC process simulators tool Potential incompatibility in a common platform / Piping & Pneumatic (ASPEN, Gprom, ProSim) different interests



Towards a simulation platform for circularity performances





Perspectives to bridge the gap between Systems Engineering and Circular Economy

Systems Engineering

- Complex and heavy processes
- Necessary to design complex systems
- Still « reluctant » to successfully integrate environmental aspects
 - Most of the time mono-criteria or on a limited scope

∞

Circular Economy

- Considers more and more complex systems
 - large value chains, territories, multi-stakeholders...
- Lacks of rigorous processes and tools when complexity increases
- Integration of tools like MFA, LCA, C-Indicators...
- →Gather together experts from both disciplines to make complex engineered systems much more circular

∎← ě

- \rightarrow Simulation platform for circularity performances
- \rightarrow For space systems: foster collaborations within the MELiSSA ecosystem?



2022 MELISSA CONFERENCE 8-9-10 NOVEMBER 2022

HITTER

www.melissafoundation.org

Follow us
f in Y D

THANK YOU.

François Cluzel & Franck Marle CentraleSupélec, Université Paris-Saclay

francois.cluzel@centralesupelec.fr



2022 MELISSA CONFERENCE 8-9-10 NOVEMBER 2022







beyond gravity

ENGINSOFT

QINETIQ











2022 MELISSA CONFERENCE 8-9-10 NOVEMBER 2022



